

November 2022

## **Investment Objective**

This fund seeks to maximise total returns in Singapore Dollar terms over the longer term by investing in a portfolio of high quality debt securities of Singapore and major global bond markets such as the G10 countries and Australia and New Zealand.

**Key Fund Facts** (As of 30 November 2022)

**Launch Date Launch Price** Manager of ILP Sub-Fund

Name of Underlying Fund(s)

Manager(s) of Underlying Fund(s) **Risk Classification** 

18 March 2000 SGD 1.000

Legg Mason Asset Management Singapore Pte. Limited

Legg Mason Western Asset Global Bond SA)

Legg Mason Asset Management Singapore Pte. Limited Low to Medium Risk

Subscription Sales Charge (For Cash and SRS)

Sales Charge (for CPF OA or

**Pricing Frequency** Management Fees

Bid Offer **Fund Size**  Cash, CPF(OA & SA) and SRS

Up to 5%\*

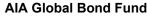
0% (wef 1 Oct 2020)

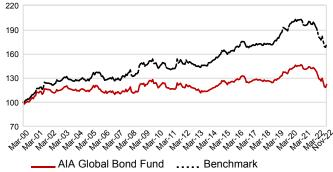
0.95% p.a. of Net Asset Value

SGD 1.16 SGD 1.222 SGD 35.0M

(As of 30 November 2022) **Performance** 

Period	1 Month	3 Months	6 Months	1 Year	3 Year^	5 Year^	10 Year^	Since Inception^
Fund (bid-to-bid)	2.93%	-2.11%	-5.15%	-14.64%	-3.60%	-0.94%	0.33%	0.88%
Benchmark	2.49%	-1.64%	-3.88%	-13.46%	-3.19%	0.00%	1.57%	2.43%

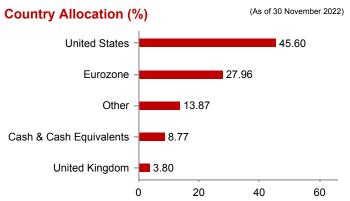




Source: AIA Singapore

Notes (1) Performance of the fund is in SGD on a bid to bid basis with net dividends reinvested, without taking into consideration the fees and charges payable through deduction of premium or cancellation of units (2) ^ denotes annualised returns (3) Current Manager: Legg Mason Asset Management Singapore Pte. Limited (w.e.f 10 February 2014) (4) Current benchmark: FTSE\* World Govt Bond Index ex Japan (Hedged to S\$) (w.e.f 10 February 2014) (5) Previous benchmark: FTSE\* World Govt Bond (Unhedged) (1 July 2006 - 9 February 2014) \*W.e.f 31 July 2018, the name of the index has been changed from Citi to FTSE.

Past Performance is not necessarily indicative of future performance.



Source: Legg Mason Asset Management Singapore Pte. Limited, Information from the underlying Legg Mason Western Asset Global Bond Trust

### **Top Holdings**

(As of 30 November 2022)

US Treasury N/B 1.250% 30 Nov 2026 United States	Holdings (%) 13.92
Bundesrepub. Deutschland (Reg S) (Br) 0.50% 15 Aug 2027 Germany	6.84
Bundesrepub. Deutschland (Br) 1.75% 15 Feb 2024  Germany	6.53
US Treasury N/B 2.250% 15 Nov 2024 United States	5.32
US Treasury N/B 0.375% 31 Jan 2026 United States	4.06
Mex Bonds Desarr Fix Rt SER M 7.75% 13/11/2042  Mexico	3.33
US Treasury 0.375% 30/04/2025 United States	3.31
US Treasury N/B 2.125% 29 Feb 2024 United States	3.28
US Treasury 2.750% 15/02/2024 United States	2.60
US Treasury 2.875% 15/05/2049 United States	2.60
TOTAL	51.79

Source: Legg Mason Asset Management Singapore Pte. Limited, Information from the underlying Legg Mason Western Asset Global Bond Trust

# **Manager's Commentary**

(As of 30 November 2022)

There was a pronounced shift in sentiment in November. While inflation remained at the forefront of policymakers' and investors' minds, weakening inflation indicators, global growth concerns and the prospect of future policy rate cuts led to a more balanced and supportive macroeconomic backdrop for fixed-income. Weaker-than-expected October Consumer Price Index (CPI) inflation data in the US acted as a catalyst for a sharp rally in global fixed-income markets. The Federal Reserve (Fed) hiked the federal funds target rate by 75 basis points (bps) as had been widely expected, to 3.75%-4.00%.

The Federal Open Market Committee (FOMC) meeting minutes indicated a growing consensus around the need to slow the pace of policy rate hikes, a view emphasised by Fed Chair Jerome Powell in a speech at the end of the month. In the UK, the Bank of England (BoE) hiked the Bank Rate by 75 bps to 3.00% and began its scheduled sale of UK gilt holdings, while the Chancellor of the Exchequer, Jeremy Hunt, unveiled the full autumn budget, which saw a fiscal consolidation of GBP55 billion. Buoyed by an improvement in risk appetite and signs of stabilisation in the macroeconomy, local and hard currency emerging market (EM) bonds rebounded strongly. Similarly, corporate bonds posted positive excess returns. The US dollar weakened.

### What happened in the fund?

An overweight to UK and US duration added. Underweight to the intermediate part of the US yield curve detracted. Overweight local Mexican and Polish government bonds added. An overweight to JPY also added. Allocation to hard currency EM sovereigns added.

#### What is the outlook?

The key to an improved tone and more stability in fixed-income markets is a moderation in inflation. Our base case is that the supply chains will slowly begin to normalise. This trend, combined with the Federal Reserve and other major central banks around the world tightening monetary policy, along with negative real incomes slowing consumption, should see inflation moderate. In the US, there are signs the labour market data is softening and the housing market is beginning to slow as higher mortgage rates begin to bite. Anecdotal evidence from corporates indicates inventories are normalising and demand is softening. In Europe, higher energy costs and inflation are hampering consumption and negatively impacting business and consumer confidence. We anticipate inflationary pressures will peak in the coming months and decline as 2023 progresses. While global central banks are expected to raise interest rates further in the short term, we believe more aggressive action is already antiThe key to an improved tone and more stability in fixed-income markets is a moderation in inflation.

Our base case is that the supply chains will slowly begin to normalise. This trend, combined with the Fed and other major central banks around the world tightening monetary policy, along with negative real incomes slowing consumption, should see inflation moderate. In the US, there are signs the labour market data is softening and the housing market is beginning to slow as higher mortgage rates begin to bite.

Anecdotal evidence from corporates indicates inventories are normalising and demand is softening. In Europe, higher energy costs and inflation are hampering consumption and negatively impacting business and consumer confidence. We anticipate inflationary pressures will peak in the coming months and decline as 2023 progresses. While global central banks are expected to raise interest rates further in the short term, we believe more aggressive action is already anticipated by the markets. Fundamental headwinds to global growth and inflation remain. These include the reduction of global fiscal stimulus, the withdrawal of monetary policy accommodation and the persistence of secular-related headwinds such as global debt burdens, aging demographics and technology displacement. As growth and inflation moderate and the risks surrounding central bank policy become more balanced, so too should the market environment for fixed-income investors. Not only may the rise in government yields abate, but lower volatility could also lead investors to reengage in fixed income spread sectors, especially given current valuations. The repricing of credit risk and that of less directly exposed EM bonds and currencies may present opportunities to add to positioning.

Within corporate bonds we maintain a bias to banks, select industrial sectors such as energy and rising-star candidates, where allowed. Fundamental headwinds to global growth and inflation remain. These include the reduction of global fiscal stimulus, the withdrawal of monetary policy accommodation and the persistence of secular-related headwinds such as global debt burdens, aging demographics and technology displacement. As growth and inflation moderate and the risks surrounding central bank policy become more balanced, so too should the market environment for fixed-income investors. Not only may the rise in government yields abate, but lower volatility could also lead investors to reengage in fixed-income spread sectors, especially given current valuations. The repricing of credit risk and that of less directly exposed EM bonds and currencies may present opportunities to add to positioning. Within corporate bonds we maintain a bias to banks, select industrial sectors such as energy and rising-star candidates, where allowed.

Source: Legg Mason Asset Management Singapore Pte. Limited

\*Please refer to the Product Summary applicable to the investment-linked policy which you have purchased or intend to purchase for these applicable fees and charges.

AIA Global Bond Fund is an investment-linked policy (ILP) fund offered by AIA Singapore Private Limited ("AIA Singapore") and is only available under AIA Investment-Linked Policies. AIA Singapore is the product provider. This fact sheet is prepared by AIA Singapore and the information presented is for informational use only. Investments are subject to investment risks including the possible loss of the principal amount invested. Past performance, as well as the prediction, projection or forecast on the economy, securities markets or the economic trends of the markets are not necessarily indicative of the future or likely performance of the ILP funds. The performance of the ILP funds is not guaranteed and the value of the units in the ILP funds and the income accruing to the units, if any, may fall or rise. A product summary relating to the ILP funds is available and may be obtained from your AIA Financial Services Consultant. A potential investor should read the product summary before deciding whether to subscribe for units in the ILP funds. AIA Singapore does not warrant or make any representations regarding the use or the results of the use of the figures generated in

terms of their correctness, accuracy, reliability, or otherwise.

E. & O. E.

AIA Singapore Private Limited (Reg No.201106386R)

1 Robinson Road, AIA Tower, Singapore 048542 Monday - Friday: 8.45am -5.30pm AIA Customer Care Hotline: 1800 248 8000 aia.com.sg